Tracing Cosmic Evolution with Void Galaxies

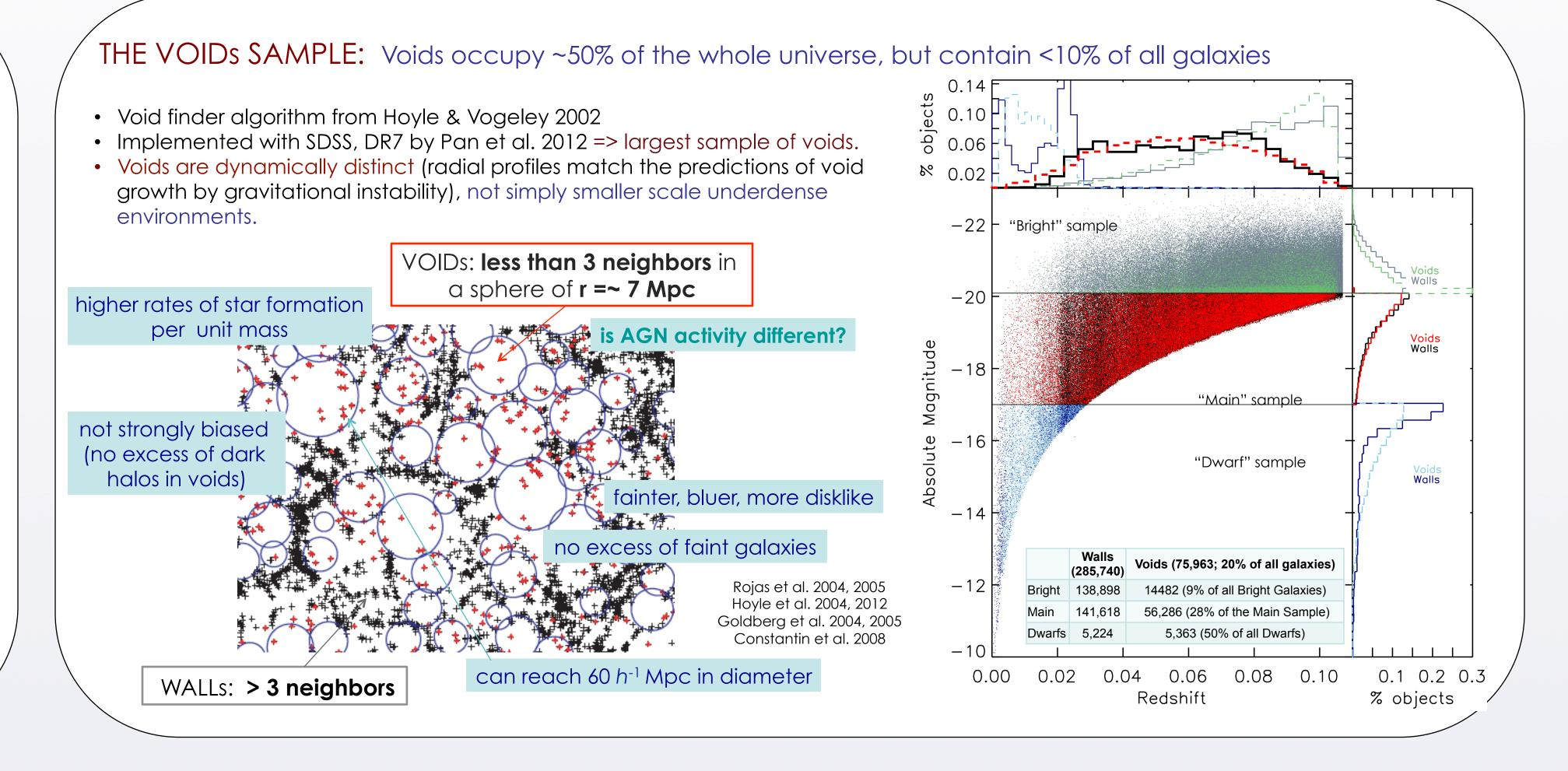
Anca Constantin & Chris Castillo (James Madison University)



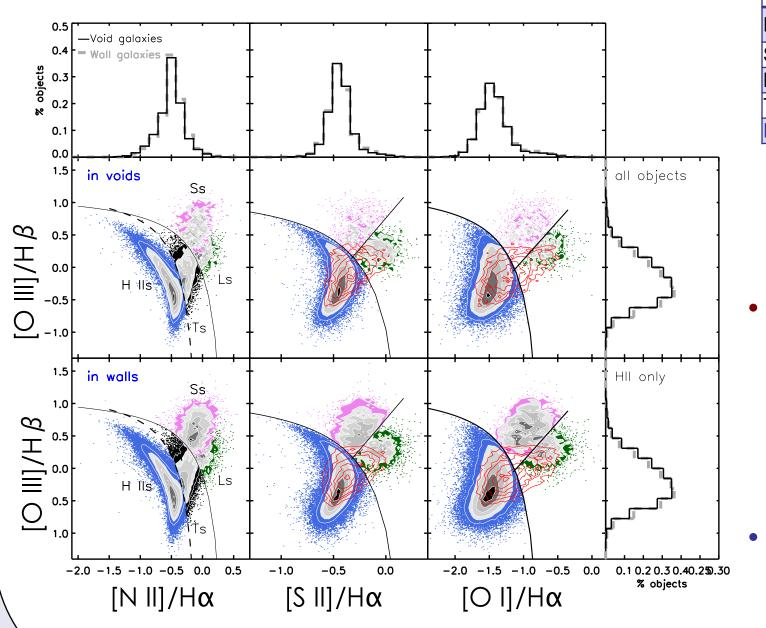
JAMES MADISON UNIVERSITY.

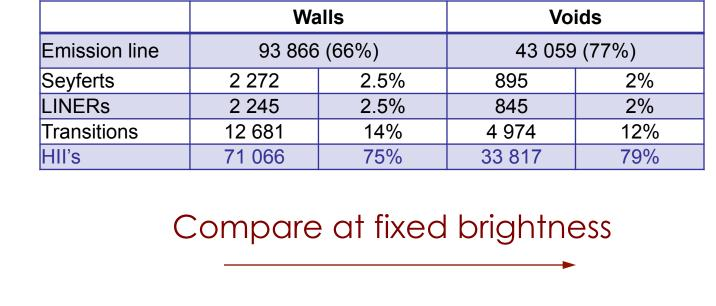
BACKGROUND: Given the standard cosmological paradigm in which structure in the present-day universe formed through hierarchical clustering, galaxies in the currently most underdense regions, the cosmic voids, must be the least "evolved" ones, as they must have formed at later times than those in the dense regions. Void and cluster galaxies must therefore follow different evolutionary paths, that probe a distinct mix of "nature versus nurture" drivers (e.g., galaxy interactions) of the coevolution of galaxies and their central black holes. The void galaxies are then the arguably best test-bed for constraining the currently elusive coupling between the central accretion and star-formation activities, along with its cosmic evolution.

THIS WORK: We present an in depth optical (SDSS) + mid-IR (WISE) investigation of the void galaxies, with novel constraints for the previously proposed evolutionary sequence sequence HII \rightarrow Seyfert \rightarrow Transition Object \rightarrow LINER \rightarrow Passive Galaxy in which galaxies transform from starforming via AGN to quiescence, along with possible concrete ways in which ALMA observations of key examples of void systems could be exploited to map more directly the galactic duty cycle and its environmental dependence.

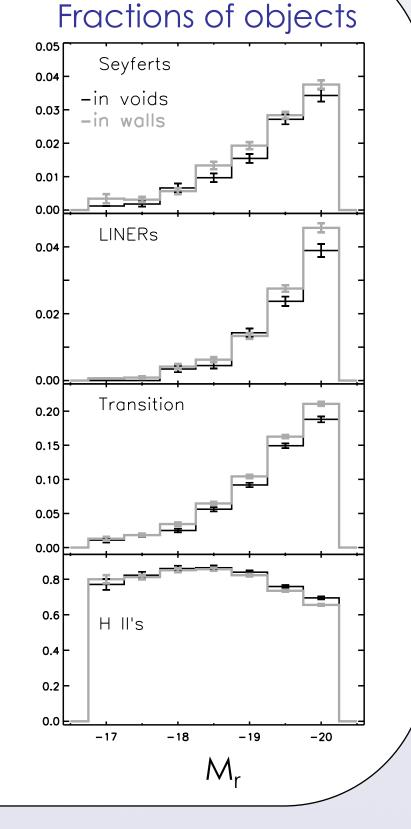


Optical Spectral Signature for Nuclear Activity in Void and Wall Galaxies:





- Lower overall AGN (Seyferts, LINERs, Transition Objects) activity occurrence rate
 - especially in brighter (L>L*) void galaxies



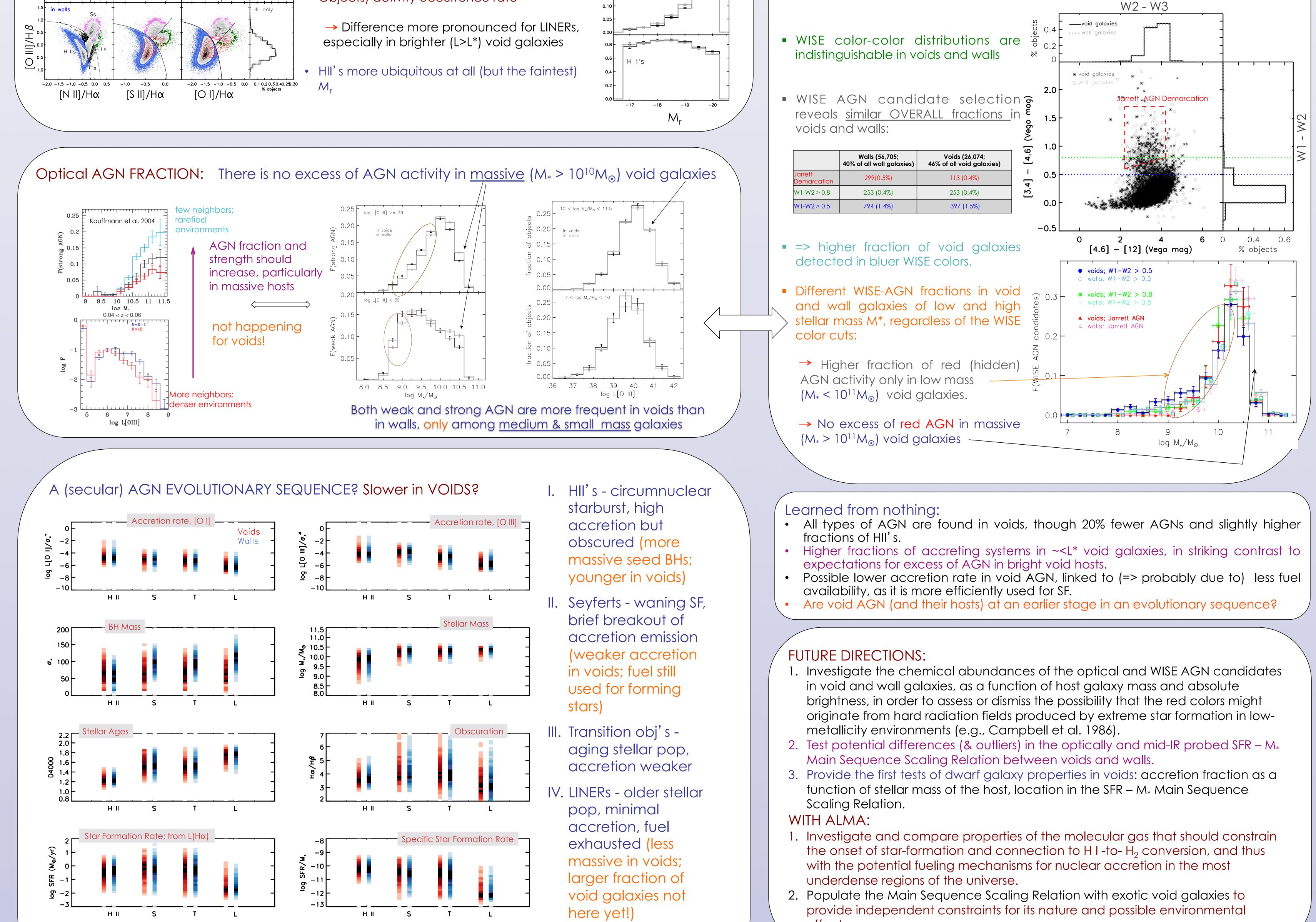
- Work with the "Main" samples of void and wall galaxies: well matched in BOTH rband absolute magnitude & redshift.
- Stellar masses and spectral line measurements are from MPA/JHU catalogs (http:// www.mpa-garching.mpg.de/SDSS/)
- Optical spectral classification is based on criteria of Kewley et al. 2006

A FIRST WISE TAKE ON THE VOID GALAXIES: mid-IR observations discover optically hidden AGN via color-color cuts (SEDs clearly distinguishable from normal SF galaxies).



voids and walls:

	Walls (56,705; 40% of all wall galaxies)	Voids (26,074; 46% of all void galaxies)
Jarrett		112 (0.407)



- At 10% accretion efficiency \rightarrow e-folding time in M_{BH} = Hubble time; L/L_{edd} < 0.005
- At 0.001% accretion efficiency \rightarrow e-folding time in $M_{BH} = 10^2 / (L/L_{edd}) = \text{few Myrs!}$
- V. Passive Galaxies no accretion, no SF.

- effects.

We gratefully acknowledge support by the 4-VA Collaborative at James Madison University.

